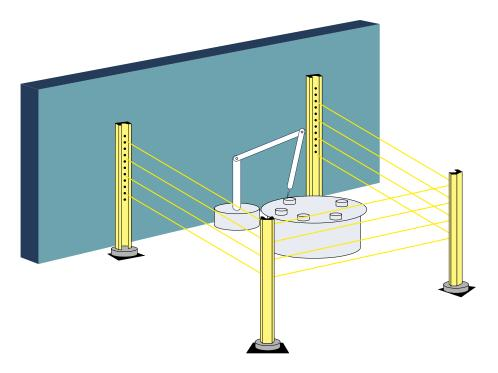
MIRRORS AND STANDS



In applications where the monitoring of an area is required, safety light curtains can be used together with mirror for perimetral protection.

DATALOGIC offers a series of stands with adjustable mirrors already in place for 2, 3, 4 beam safety light curtains (SG-PSM), or the option to build a configuration, applying SG-DM mirrors to SE-S or SG-PSB stands.

GUIDELINE FOR THE USE OF MIRRORS WITH SAFETY LIGHT CURTAINS

The alignment of safety light curtains can sometimes be critical because of the long distance that beams have to cover or because of environmental conditions like for example the presence of dust or the irregularity of the floor on which the stands are placed.

The reason behind this difficulty is that the beams of a safety light curtain can span in an angle that must be, for safety reasons, limited to values defined by technical standards, harmonized with Machine Directive (i.e. at 3 meters, the angle is 2.5° for a Type 4 safety light curtain).

If mirrors are used to deflect the beams beetween emitter and receiver, the intensity of the beams is reduced, and by consequence also the maximum reachable distance. Moreover, for inevitable tolerances in opto-mechanical assembly, it's not possible to quarantee that all light curtains beams are parallel to each other, and the use of mirrors always amplifies those unevennesses.

By consequence, the higher is the number of the beams, the bigger is the risk to lose alignment of one of them and, even if alignment is reached, to have an unstable alignment: if the light curtain or a mirror is hit, the alignment can be lost.

Finger and hand protection safety light curtains have so many beams that in case of several mirrors reflections, the risk of losing alignment is extremely high.

For all these reasons, since for finger or hand protection safety light curtains it is impossible to guarantee a stable alignment with more than one mirror, we exclude in these cases the use of more than one mirror.

The use of more than one mirror is possible only for body protection safety light curtains (that is, with 2, 3 or 4 beams), and when the mirrors used are belonging to DATALOGIC SG-PSM series, that allow the orientation of each single mirror independently.

The correct operating distance calculation (i.e. the maximum trajectory length of the beams between emitter and receiver, passing by the mirrors, in condition of perfect alignment and without presence of dust and fog), must consider a reflection factor of 80%, like in the following table:

			RANGE BETWEEN	TRANSMITTER AN	D RECEIVER		
Mirrors					BODY RESO (SG-PSM mirr		
0	6,0	7,0	19,0	20,0	50,0	60,0	
1	4,8	5,6	15,2	16,0	40,0	48,0	
2	N/A	N/A	N/A	N/A	32,0	38,4	
3	N/A	N/A	N/A	N/A	25,6	30,7	

Stands with adjustable mirrors (SG-PSM)

Stands with adjustable pre-mounted mirros, to protect them from accidental collisions.

An industrial steel base made with 2 plates, dowels and spheric level for adjustment of the vertical axis, slots for angular adjustment. The effect of collisions, vibrations and uneven floor surfaces can be compensated by using SG-P plate kit (to be ordered separately).

MODEL	DESCRIPTION	ORDER NUMBER
SG-PSM-2-500	Protective stand with 2 mirrors H=500 mm	95ASE2300
SG-PSM-3-800	Protective stand with 3 mirrors H=800 mm	95ASE2310
SG-PSM-4-900	Protective stand with 4 mirrors H=900 mm	95ASE2320
SG-PSM-4-1200	Protective stand with 4 mirrors H=1200 mm	95ASE2330

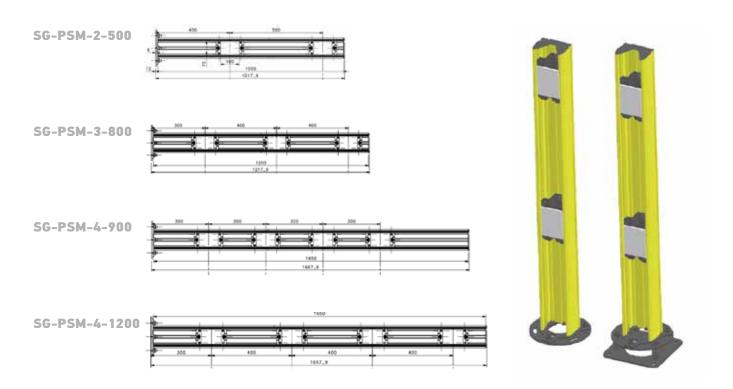


PLATE KIT SG-P

MODEL	DESCRIPTION	ORDER NUMBER
SG-P	Plate kit for protective stands	95ASE2290
	protection stands SG-PSB mirror stands SG-PSM	

The kit includes two plates and three springs, to compensate the effect of collisions, vibrations and uneven floor surfaces.

The plate kit can be used with protection stands SG-PSB and with mirror stands SG-PSM



♦ DATALOGIC

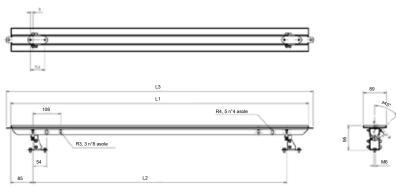
Mirrors

MIRRORS FOR FINGER AND HAND PROTECTION SAFETY LIGHT CURTAINS (SG-DM)

MODEL	DESCRIPTION	ORDER NUMBER
SG-DM 600	Deviating mirror version 600 mm	95ASE1680
SG-DM 900	Deviating mirror version 900 mm	95ASE1690
SG-DM 1200	Deviating mirror version 1200 mm	95ASE1700
SG-DM 1650	Deviating mirror version 1650 mm	95ASE1710
SG-DM 1900	Deviating mirror version 1900 mm	95ASE1720
NOTEC		

NOTES

- To mount these mirrors into the stands SG-PSB, order ST-PS-DM mounting kit
 To mount these mirrors to columns SE-S, order one ST-DM mounting kit
 The mirror length has to be at least 100 mm greater than the length of the light curtain's protected area.
 - Ex. For a SG2-30-090-00-E (protection height = 900 mm), choose a SG-DM 1200





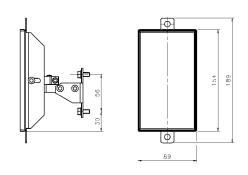


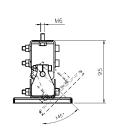
	L1 (mm)	L2 (mm)	L3 (mm)
SG -DM 600	545	376	580
SG -DM 900	845	676	880
SG -DM 1200	1145	976	1180
SG -DM 1650	1595	1426	1630
SG -DM 1900	1845	1676	1880

SINGLE BEAM MIRROR

MODEL	DESCRIPTION	ORDER NUMBER
SG-DM 150	Deviating mirror version 150 mm	95ASE1670
NOTES		

- 1. To mount this mirror into the stands SG-PSB order ST-PS-DM mounting kit
- 2. To mount this mirrors to columns SE-S, order ST-DM mounting kit



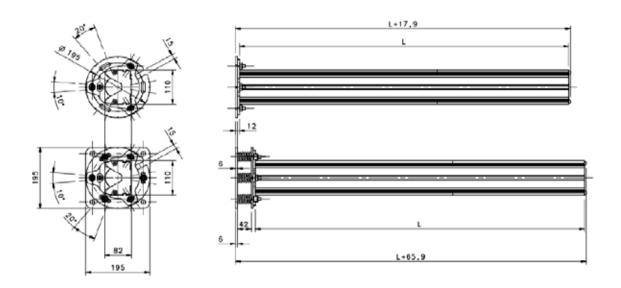


Stands

PROTECTIVE STANDS (SG-PSB) AND ACCESSORIES

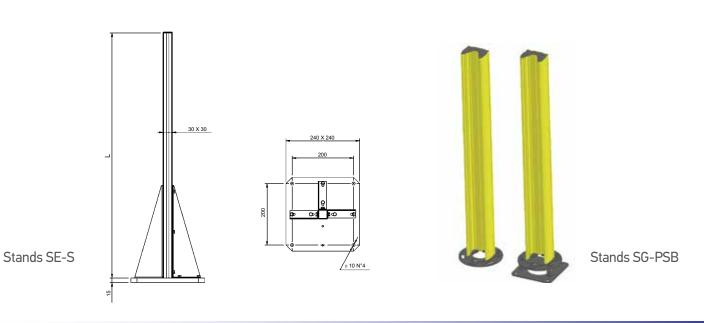
MODEL	DESCRIPTION	ORDER NUMBER		
SG-PSB 600	Protective Stand H=600 mm	95ASE2240		
SG-PSB 1000	Protective Stand H=1000 mm	95ASE2250		
SG-PSB 1200	Protective Stand H=1200 mm	95ASE2260		
SG-PSB 1650	Protective Stand H=1650 mm	95ASE2270		
SG-PSB 1900	Protective Stand H=1900 mm	95ASE2280		
	COMPATIBILITY			

All SG Series Light Curtains SG-DM Mirrors



FLOOR COLUMNS (SE-S) AND ACCESSORIES

<u> </u>		
MODEL	DESCRIPTION	ORDER NUMBER
SE-S 800	Column and floor stand H = 800 mm	95ACC1730
SE-S 1000	Column and floor stand H = 1000 mm	95ACC1740
SE-S 1200	Column and floor stand H = 1200 mm	95ACC1750
SE-S 1500	Column and floor stand H = 1500 mm	95ACC1760
SE-S 1800	Column and floor stand H = 1800 mm	95ACC1770
	COMPATIBILITY	
	All SG Series Light Curtains SG-DM Mirrors	



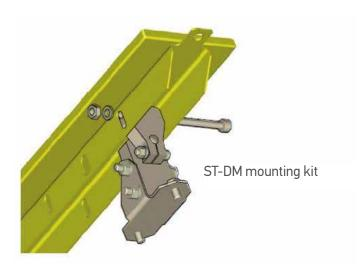
♦ DATALOGIC CATALOG | Safety 95

Mounting kits for mirrors

MOUNTING KIT FOR SG-DM MIRRORS ON SE-S FLOOR COLUMNS

MODEL	DESCRIPTION	ORDER NUMBER		
ST-DM	Deviating mirror SG-DM mounting kit	95ASE1940		
COMPATIBILITY				
SG-DM Mirrors on SE-S floor columns				
NOTE				

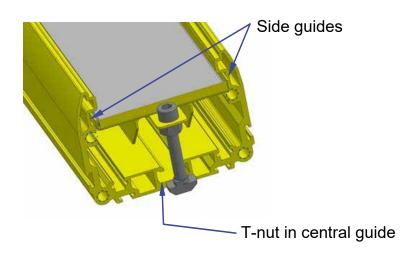
For each mirror (SG-DMxxx) order 1 kit.



MOUNTING KIT FOR SG-DM MIRRORS AND SG-PSB PROTECTIVE STANDS

MODEL	DESCRIPTION	ORDER NUMBER		
ST-PS-DM	Deviating mirror mounting kit (contains 2 T-nuts)	95ASE1770		
COMPATIBILITY				
SG-DM Mirrors in SG-PSB protective stands				
NOTE				

For each mirror (SG-DM xxx) order 1 kit.



96 CATALOG | Safety

Mounting kits for safety light curtains

DESCRIPTION	ORDER NUMBER
Protective stand mounting kit for SG BODY BIG (4 brackets)	95ASE1730
Protective stand mounting kit for SG BODY BIG (6 brackets)	95ASE1740
Protective stands mounting kit for SG/SE (4 brackets)	95ASE1750
Protective stands mounting kit for SG/SE (6 brackets)	95ASE1760
COMPATIBILITY	
SG2 BASE SG2 EXTENDED SG2 MUTING SG4 BASE SG4 EXTENDED SG BODY COMPACT	
SG BODY BIG SG BODY REFLECTOR	
	Protective stand mounting kit for SG BODY BIG (4 brackets) Protective stand mounting kit for SG BODY BIG (6 brackets) Protective stands mounting kit for SG/SE (4 brackets) Protective stands mounting kit for SG/SE (6 brackets) COMPATIBILITY SG2 BASE SG2 EXTENDED SG2 MUTING SG4 BASE SG4 EXTENDED SG BODY COMPACT

¹⁾ Each kit allows to install an element (emitter or receiver, active part or passive part) of a light curtain. To install both elements of the light curtain, order 2 kits of the same type.

Rev. 07, 05/2020

²⁾ For light curtains with height \geq 1200 mm, order the 6 brackets kits (ST-PS6-SG xxxx)